

## **FREESTAND** ELECTRIC FIREPLACES







## LYNWOOD ELECTRIC: E50 & E70

- Real Cast Iron Construction.
  Available in two sizes: 50" and 70"
- Rated for indoor applications only
- tate of the art Fire and Ice ame set- with a simple lick of the remote change the ame from traditional olors such as orange to contemporary colors such as rose, purple and violet and icy blue color. A pectrum of colors.
- wo Flame sets and canopy lighting in 13 color hemes, creates the illusion of a real re
- lame effect can be used with or without heat
- n demand heat with two heat settings. hermostat and Hardwire Ready
- roduces up to 4800 BTU of heat, enough to heat up 500 sq. ft
- ower heat vent, allows the heat to ow directly to oor level
- ncludes a multi-function remote
- an Noise: 43dB



<b>E50</b> NA	Freestanding Electric Fireplace Cast Iron Construction
<b>E70</b> NA	Freestanding Electric Fireplace Cast Iron Construction

## **Tech Specs**

		E50	E70
Volts		120	120
Amps		12.5	12.5
Watts		1500	1500
Heater	HIGH	1500 Watts	1500 Watts
	LOW	75 Watts	75 Watts
No Heater		19 Watts	19 Watts
Lamps	TYPE	LED	LED
	TOTAL	19 Watts	19 Watts
	WATTS		
Rotor Motor		1 at 5 watts	1 at 5 watts
Height, Width, Depth		28 1/4" x 23 1/8" x 17 1/2"	28 1/4" × 27 7/8" × 17 1/2"
Glass Size		13 1/8" x 16 3/8"	13 1/8" X 21 1/4"
Approx. Heating Area		400 sq ft	400 sq ft

## **Media Included**

Provided media include: 10 piece realistic birch like logs, 2 colors of fireglass, two bags of vermiculite in black and white colors. \*Additional media is available for purchase for this series

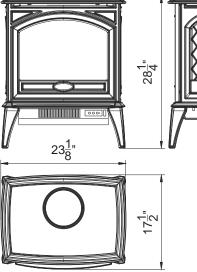


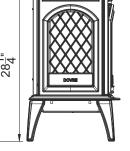
DESIGN-MEDIA-BIRCH-10PCE

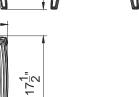
Lynwood E70 electric fireplace shown with the Oak log media

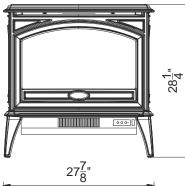
.....

Lynwood E50 electric fireplace shown with the Oak log media

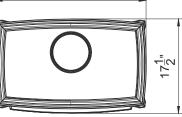












HE